TECSUN[®] Photovoltaic Cable





Linking the Future



TECSUN® H1Z2Z2-K1,5 KV DC BEST SOLAR CABLE ON THE MARKET TODAY

TECSUN H1Z2Z2-K 1,5 kV has been on the market since 2003 without any changes to compounds or any customer claims due to insulation failure.

TECSUN H1Z2Z2-K 1,5 kV is produced in one Prysmian factory in Europe and sold worldwide. 18

YEARS OF APPLICATION HISTORY

1.5 MILLION KILOMETERS DELIVERED WORLDWIDE

TECSUN[®] most competitive features



VDE certified

Only photovoltaic DC cable on the market according to EN 50618 with both VDE and TÜV certification.



Water resistant

High resistance against water penetration. Suitable for permanent submersion in fresh (AD8) water.



Direct burial

Since 2003 TECSUN has been suitable for direct burial in soil in the presence of water and aggressive earth conditions.



Long lifetime

Operational lifetime of 300.000 hours corresponding to approximately 30 years.



Non-discoloration

The red and blue cable versions have the same UV resistance and non-discoloration over time as the black version.

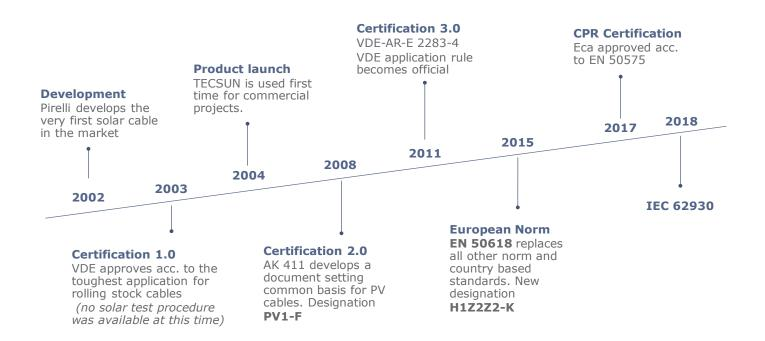


17 additional tests

In addition to standard tests required acc. to EN 50618, TECSUN has been tested for further properties to document its superior performance.



TECSUN[®] history of development



Basic requirements to EN 50618

- Expected lifetime of 25 years
- 1,5 kV DC rated voltage
- 120°C ambient temperature
- Low Smoke Zero Halogen (LSOH)
- Flame retardant acc. to IEC 60332-1 (single cable)
- UV and ozone resistance

Benefits beyond EN 50618

• Specifically for DC application Adheres to standard for DC application of PV single-core cables according to standard IEC 62930.

Resistance to cold temperatures Suitable for operation at very low temperatures down to -40°C. Passed cold impact, bending and elongation tests at -40°C.

Robust sheathing

Tested for abrasion resistance according to sheath against sheath, sheath against metal, plastic and sandpaper.

• Enhanced fire performance

CPR approved acc. to EN 50575 with fire class Eca or Dca. Tested for bunched cables acc. to EN 50305-9. Smoke emission with light transmission > 70% acc. to EN 61034-2. Halogen content acc. to EN 50525-1 and toxicity index < 3 acc. to EN 50305.

• Long-term water resistance

Tested for long-term submersion in water at 90°C under 600V AC for 92 weeks with no insulation breakdown.

• Resistance to oils and chemicals

Tested in saturated ammonia atmosphere for 30 days, immersed in mineral oil at 100°C for 24 hours and acid and alkaline solution for 7 days at 23°C.

Enhanced mechanical properties

Tested after ageing in oven for 10 days at 160°C (EN 50618 requires 7 days at 150°C).

• 5 years extra lifetime

At 90°C operating temperature and a permissible temperature of 120°C for 20.000 hours in operation the cable has a service lifetime of 300.000 hours corresponding to approx. 30 years.



CPR

TECSUN[©] H1Z2Z2-K 1,5 kV

TECSUN (PV) H1Z2Z2-K is intended for use in photovoltaic power supply systems at nominal voltage rate of 1,5/1,5 kV DC either indoors or outdoors as well as in industrial and agriculture fields. It is suitable for installation as fixed or freely suspended or free movable. Installation in cable trays, conduits, in or on walls, directly buried or submerged in water.



DESIGNED FOR CONNECTING SOLAR PANELS TO ARRAY BOXES OR INVERTERS IN FIELDS, ON ROOFTOPS OR IN WATER

18 years

APPLICATION HISTORY WITH NO CHANGE TO COMPOUNDS

CONSTRUCTION

Standard According to EN 50618, EN 50575 and IEC 62930

Conductor

Electrolytic tinned copper, finely stranded class 5. in accordance with IEC 60228

Insulation Cross-linked HEPR 120°C

Outer sheath

Cross-linked EVA rubber 120°C. Insulation and sheath are solidly bonded (Two-layer-insulation). Available with black, blue or red color sheath.

Rated voltage 1,5 kV DC or 1.0 kV DC

TÜV certified Approved acc. to EN 50618 with certificate no. 60103637

VDE certified Approved acc. to EN 50618 with <VDE> marking

| TECSUN H1Z2Z2-K 1,5 kV | | | | | | |
|---|------------------------------|-----------------------------|-------------------------------------|----------------------------|----------------------|---------------|
| Conductor cross-section mm ² | Outer diameter min. mm | Outer diameter max.mm | Bending radius, fixed min. mm | Weight approx. Kg/km | CPR fire class | DoP number |
| 1x1,5 | | | | | | 1007351 |
| 1x2,5 | 4.8 | 5.4 | 17 | 50 | Eca | 1007351 |
| 1x4 | | | | | | 1007351 |
| 1x6 | 5.8 | 6.4 | 20 | 80 | Eca | 1007351 |
| 1x10 | | | | | | 1007351 |
| 1x16 | 9,0 | 9.8 | 30 | 200 | Eca | 1007351 |
| 1x25 | | | | | | 1007351 |
| 1x35 | 11.7 | 12.5 | 50 | 400 | Eca | 1007351 |
| 1x50 | | | | | | 1007351 |
| 1x70 | 15.5 | 16.5 | 66 | 750 | Eca | 1007351 |
| 1x95 | 17.7 | 18.7 | 75 | 970 | Eca | 1007351 |
| 1x120 | 19.2 | 20.4 | 82 | 1220 | Eca | 1007351 |
| 1x150 | | | | | | 1007351 |
| 1x185 | 23.7 | 25.1 | 101 | 1850 | Eca | 1007351 |
| 1x240 | 27.1 | 28.5 | 114 | 2400 | Eca | 1007351 |

| TECSUN H1Z2Z2-K 1,5 kV | | | | | | |
|---|----------------------------------|--------------------------------------|--|--|--|--|
| Conductor cross-section mm ² | Conductor diameter max. mm | Tensile force permitted max. N | Conductor resistance at 20°C max.Ω /km | Current carrying capacity at 60°C in air A | Current carrying capacity at 60°C on a surface A | Short circuit current 90- 250°C kA |
| 1x1,5 | 1.6 | 23 | 13.7 | 30 | 29 | 0.21 |
| 1x2,5 | 1.9 | 38 | 8.21 | 41 | 39 | 0.36 |
| 1x4 | | | | | | 0.57 |
| 1x6 | 2.9 | 90 | 3.39 | 70 | 67 | 0.86 |
| 1x10 | 4,0 | 150 | 1.95 | 98 | 93 | 1.43 |
| 1x16 | 5.6 | 240 | 1.24 | 132 | 125 | 2.29 |
| 1x25 | | | | | | 3.58 |
| 1x35 | 7.5 | 525 | 0.565 | 218 | 207 | 5.01 |
| 1x50 | | | | | | 7.15 |
| 1x70 | 10.8 | 1050 | 0.277 | 347 | 330 | 10.01 |
| 1x95 | | | | | | 13.59 |
| 1x120 | 14.2 | 1800 | 0.164 | 488 | 464 | 17.16 |
| 1x150 | 15.8 | 2250 | 0.132 | 566 | 538 | 21.45 |
| 1x185 | 17.4 | 2775 | 0.108 | 644 | 612 | 26.46 |
| 1x240 | 20.4 | 3600 | 0.082 | 775 | 736 | 34.32 |

Electrical properties

4

Rated voltage • 1,5 kV DC or 1.0 kV AC

Max. operating voltage • 1,8/1,8 kV DC or 1,2/1,2 kV AC



Test voltage (5 min) • 15 kV DC or 6,5 kV AC

Current carrying capacity

According to EN 50618, Table A-3



Electrical tests

- According to EN 50618, table 2:
- Conductor resistance
- Voltage Test on completed cable (AC and DC)
- Spark Test on insulation
- Insulation resistance (at 20°C and 90°C in water)
 - Insulation long-term resistance to DC (10 days, in 85°C water, 1,8 kV DC)
 - Surface resistance of sheath
 - AD8 (acc. to UL44 sec. 5.4 (>92 weeks)
 - Prysmian internal tests:
 - Dieletric strenght
 - Insulation resistance at 120°C in air

Mechanical properties



Bending radius High flexibility with small bending radius • Acc. to EN 50565-1



Abrasion resistance Prysmian internal tests: • Sheath against abrasive paper acc. to DIN ISO 4649

- Sheath against sheath
- Sheath against metal
- Sheath against plastics



Tensile load • Max. 15 N/mm² in operation

• Max. 50 N/mm² during installation



Shrinkage test Acc. to EN 50618, Table 2: • Maximum shrinkage <2% (test acc. to EN 60811-503)



Pressure test at high temperature Prysmian internal test • <50% acc. to EN 60811-508



Dynamic penetration test Acc. to EN 50618, Annex D: • Meets requirements of EN 50618



Shore hardness Prysmian internal test: • Type A. 85 acc. to DIN EN ISO 868



Durability of print Easy identification and no discoloration acc. to standard EN 50618 • Test acc. to EN 50396

Chemical properties



Performance against fire

- Acc. to EN 50618, Table 2: • Single Cable Flame Test acc. to EN 60332-1-2
- Low Smoke Emission acc. to EN 61034-2 with light transmittance >70<u>%</u>
- Halogen-free per EN 50525-1, Annex B Prysmian internal tests:
- Multiple Cable Flame Test acc. to EN 50305-9
- Low toxicity per EN 50305 (ITC < 3)
- CPR fire class Eca or Dca (s2,d2,a1) acc. to EN 50575



Acid and alkaline resistance Acc. to EN 50618, Annex B: • 7 days, 23°C (N-Oxalic Acid, N-Sodium hydroxide) acc. to EN 60811-404



Ammonia resistance Prysmian internal test: • 30 days in saturated ammonia atmosphere



Sustainability • Comply with the RoHS directive 2011/65/EU



Resistance to oil

- Prysmian internal test on sheath:
- 24 hours at 100°C acc. to VDE 0473-811-404 and EN 60811-404

Weather resistance

- Acc. to EN 50618, Annex E and Table 2.
- UV resistance on sheath tensile strength and elongation at break after 720 hours (360 cycles) of exposure to UV light acc. to EN 50289-4-17 method A
- Ozone resistance acc. to test type B (DIN EN 50396)
- AD8 acc. to DIN EN 50525-2-21 appendix E.

Prysmian internal test:

acc. to DIN EN 60811-402



• Water absorption (Gravimetric)





Conductor temperature

• Max. operating temperature at 90°C with 20.000 hours of operation temperature of 120°C



Short circuit temperature • Max. conductor temperature of

250°C (5 sec)



Ambient temperature • Installation and handling from -25°C up to 60°C • In operation from -40°C up to +90°C



Resistance to cold

- Acc. to EN 50618, Table 2:
- Cold Bending Test at -40°C acc. to DIN EN 60811-504;
- Cold Elongation Test at -40°C acc. to DIN EN 60811-505
- Cold Impact Test at -40°C acc. to DIN EN 60811-506 and EN 50618 Annex C



Damp-Heat Test

Acc. to EN 50618, Table 2:

• 1.000 hours at 90°C and 85% humidity (test acc. to EN 60068-2-78)

TECSUN[®] electrical properties

Current Carrying Capacity

The current carrying capacity values (in ampere) for each installation method at an ambient temperature of 60°C are according to EN50618, Table A3.

De-rating Factors

De-rating factors are used to properly calculate the current carrying capacity, considering the installation and operating conditions. In case of use at an ambient temperature greater than 60°C, please consider the de-rating factors indicated in EN50618, Table A4. For installation in groups, the derating factors from HD60364-5-52 apply.

| TECSUN H1Z2Z2-K 1,5 kV | | | | |
|--------------------------------|---------------------|--|--|--|
| Ambient temperature (°C) | Reduction factor | | | |
| up to 60 | 1,00 | | | |
| 70 | 0,92 | | | |
| 80 | 0,84 | | | |
| 90 | 0,75 | | | |

| TECSUN H1Z2Z2-K 1,5 kV | | | | | |
|---|----------------------------------|---------------------------------|---|--|--|
| Conductor cross section mm ² | Single cable free in air A | Single cable on surface A | Two cables touching, on surface A | | |
| 1 x 1,5 | 30 | 29 | 24 | | |
| 1 x 2,5 | | | 33 | | |
| 1 x 4 | 55 | 52 | 44 | | |
| 1x6 | | | 57 | | |
| 1 x 10 | 98 | 93 | 79 | | |
| 1 x 16 | | | 107 | | |
| 1 x 25 | 176 | 167 | 142 | | |
| 1 x 35 | | | 176 | | |
| 1 x 50 | 276 | 262 | 221 | | |
| 1 x 70 | 347 | 330 | 278 | | |
| 1 x 95 | 416 | 395 | 333 | | |
| 1 x 120 | 488 | 464 | 390 | | |
| 1 x 150 | 566 | 538 | 453 | | |
| 1 x 185 | 644 | 612 | 515 | | |
| 1 x 240 | 775 | 736 | 620 | | |


18 years APPLICATION HISTORY

It's about being the PV Solar industry's trusted partner of choice and connecting solar energy to people across the globe – today and in the future.

Ageing and misuse effects



Cable overheating effect



Ozone damage effect



Friction effect



Ozone damage effect



Cable handling misuse - bending radius too small



Installation misuse - violent pressure

Environmental conditions simulator

A weather chamber is a reliable instrument that artificially replicates the environmental conditions a solar PV cable may be exposed to.

Ultra-violet (UV) exposure at 900 – 100 nm UV

The insulation and outer sheath of cables used outdoors is well known to be prone to rapid degradation by ultra-violet exposure.

Heat up to 90°C

Elevated temperature cause deterioration due to irreversible changes in chemical structure of insulation and sheath materials which lead to degradation of mechanical and electrical properties, and thus shortening of cable service life.

Humidity between 60 - 80 %

During their operating service, solar cables can be exposed to wet environment. The presence of moisture in cables surroundings leads to eventual degradation of materials used and may affect properties and reliability of solar cables.

Ozone at 0,04 ppm

Solar cables are exposed to ozone effects and other atmospheric influences. Light and oxygen penetrate the molecular chains of cable jacket causing them to split. This results in the formation of highly reactive radicals which continue to attach molecular structures.

IN 15-20 MINUTES, OUR WEATHER SIMULATOR DEMONSTRATES HOW DIFFERENT PV CABLES HANDLE 15-20 YEARS OF WORKLOAD IN REAL LIFE The weather chamber test highlights the most common faults in a photovoltaic cable such as:

Discoloration Areas loose UV and ozone resistance

Cable shrinkage Connectors become loosely attached

Outer sheath cracks

Humidity penetrates to insulation and cable conductor


Gap between sheath and insulation


Humidity spreads longitudinally inside the cable and to connected equipment


Watch video here

See our live video of the simulator in use.











Linking the Future

Prysmian Draka

Prysmian Finland OY

Sale Telephone: +35 0400 426 318 petri.pulkki@prysmiangroup.com

Customer support Telephone: +35 010 566 3722

E-mail fi-info@prysmiangroup.com

www.prysmiangroup.fi

Prysmian Denmark A/S

Sale Telephone: +45 60 39 27 39 kim.laursen@prysmiangroup.com

Customer support Telephone: +45 60 39 27 16

E-mail dk-ti@prysmiangroup.com

www.prysmiangroup.dk

Prysmian Sverige AB

Sale Telephone: +46 38 055 42 09 Telephone: +46 38 055 42 08

Customer support Telephone: +46 73 566 33 93

E-mail order.se@prysmiangroup.com offert.se@prysmiangroup.com

www.prysmiangroup.se

Prysmian Baltics

Sale Telephone: +372 5340 6737 andrero.hannikainen@prysmiangroup.com

Customer support Telephone: +372 671 7467

E-mail info.keila@prysmiangroup.com

www.baltics.prysmiangroup.com

Prysmian Norge AS

Sale Telephone: +47 91 19 51 29 Telephone: +47 90 27 98 20

Customer support Telephone: +47 95 72 51 51

E-mail no-kundesenter@prysmiangroup.com

www.prysmiangroup.no

Prysmian Netherlands B.V.

Sale Telephone: +316 226 94 597 klees.verkuil@prysmiangroup.com

E-mail iinfo.nl@prysmiangroup.com

www.prysmiangroup.nl

Follow us

