

Fronius International GmbH Froniusplatz 1, 4600 Wels

E-MOBILITY SOLUTION: FRONIUS WATTPILOT

AGENDA

- / E-Mobility Basics
- / Fronius Wattpilot Basic variants
 - / Go
 - / Home
- / Fronius Wattpilot Functions
 - / PV surplus and flexible energy tariff
 - / Standalone App and accessories
- / Fronius Wattpilot Charging modes
 - / Eco mode
 - / Next trip mode
- / Availability and timeline







Electric mobility - Basics



AC/DC Wandler

CHARGING THE CAR

Two different forms of charging

/ Standard charge with alternating current (AC) -

- / Charging via the "on-board charger" of the vehicle
- / Infrastructure significantly cheaper than DC charging
- / Charging times up to several hours
- / For residential charging
- / Fast charging with direct current (DC)
 - / Significantly shorter charging time
 - / In comparison with AC charging
 - / Infrastructure significantly more expensive than AC charging

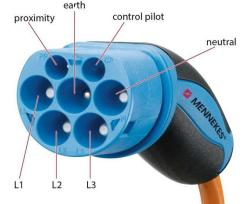
Wandler

Batteri



STANDARD

- Type 2 Plug EU standard since 01/2013
- / Control pilot \rightarrow PWM Signal
 - / E-Auto Status
 - / Charging (Start / Stop)
 - / Max charge current



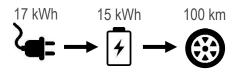
- / Proximity pilot \rightarrow defines the max. charging current of the cable
 - / Resistance coding (100–1500Ohm)
- / No further communication between car and charging station for AC-charging!
- / Information like SOC is not communicated!



RANGE AND MILEAGE

Calculation

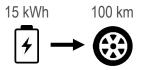
- / Range
- / Example (Hyundai Kona):



/ Required energy for AC charging @ \approx 90% efficiency

/ Kilowatt hour = kWh

- / What is the consumption of an electric car per 100 km?
 - / About 15 kWh: with an electricity price of \in 0.20 per kWh, this is \in 3
 - / A vehicle with 64 kWh can therefore drive over 420 km.



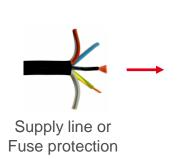


LIMITING FACTORS FOR CHARGING POWER

The maximum charging power (kW) is depending on 4 different factors:

- / Supply line (connection) or house connection fuse protection
- / Charging station or mobile charging cable
- / Type 2 charging cable
- / Onboard-charging device in the car
- / (1- 2- or 3- phase, 6-32 Amps)

The weakest link in the chain is always decisive for the charging performance that can actually be achieved





Type 2 charging cable (encoding)

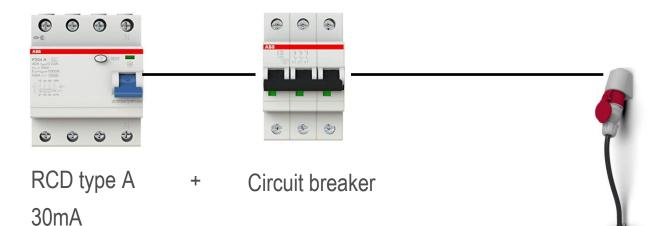


On-board charger in the car

Charging station or mobile charging cable



WATTPILOT SUPPLY LINE





Fronius Wattpilot Basic variants



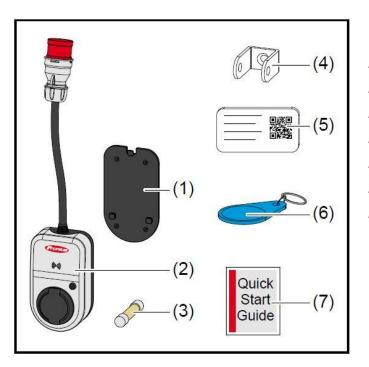
VARIANTS OF WATTPILOT

	Wattpilot Go 11 J	Wattpilot Go 22 J	Wattpilot Home 11 J
max. charging power	11 kW	22 kW	11 kW
AC connection	CEE 16 plug red 5-pin incl. Neutral pin	CEE 32 plug red 5-pin incl. Neutral pin	3~NPE 400 V / 230 V (2 m connection cable)
Nominal current	6-16 A 1 phase or 3 phase	6-32 A 1 phase or 3 phase	6-16 A 1 phase or 3 phase
	WATFRIOT # 0		

Fronius International GmbH / e-Mobility solution: Fronius Wattpilot



STANDARD SCOPE OF DELIVERY



- 1: Mounting bracket including screws and dowels
- 2: Wattpilot Go / Home
- 3: Microfuse (replacement) only use original microfuse!
- 4: Metal bracket for theft protection (only bracket, NO padlock!)
- 5: RFID reset card
- 6: ID chip
- 7: Quick Start Guide



OPTIONAL ACCESSORIES

- / Type 2 cable (5m, 32 A 22kW)
- / ID- Chips 10 Pc.
- / Additional mounting plate for Go devices
- / Adapterset Go 22 includes:
 - / CEE red 32 to:
 - / CEE red 16 A
 - / CEE blue 16 A
 - / Schuko 16 A
- / Adapterset Go 11 includes:
 - / CEE red 16 to:
 - / CEE red 32 A
 - / CEE blue 16 A
 - / Schuko 16 A





ADAPTERSET FOR 22 KW DEVICE

/ CEE red 32 A

/ CEE red 16 A



/ CEE blue



/ Schuko



Direct connection

Adapter CEE red 16 A to Wattpilot 22



Adapter CEE blue to Wattpilot 22



Adapter Schuko to Wattpilot 22

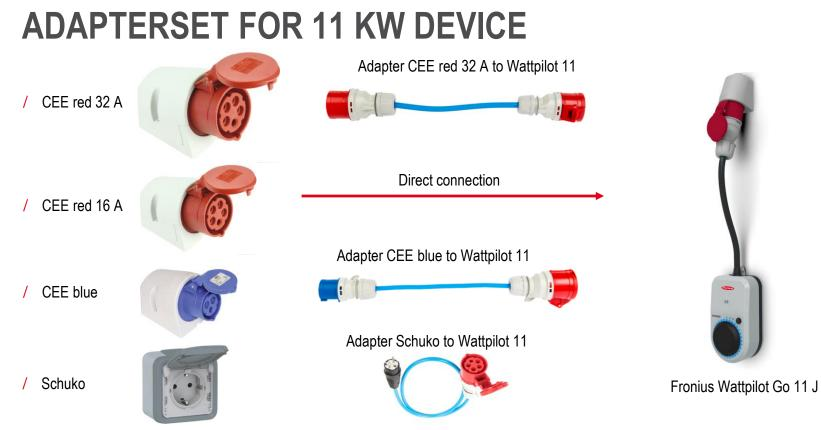




Fronius Wattpilot Go 22 J

Fronius International GmbH / e-Mobility solution: Fronius Wattpilot



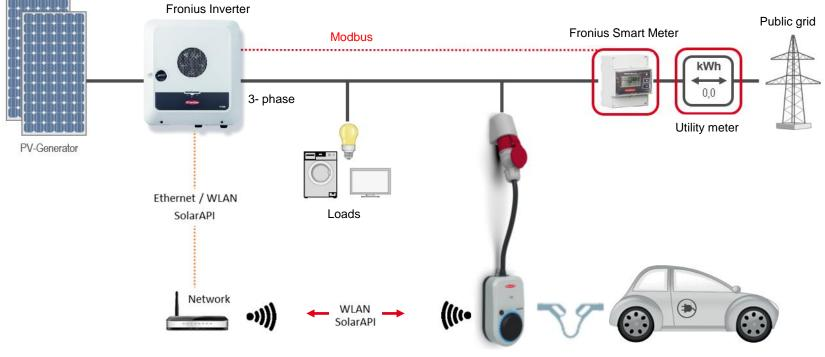




Fronius Wattpilot Functions



FUNCTION OVERVIEW



Fronius Wattpilot Go



FURTHER FEATURES OF WATTPILOT

THEFT PROTECTION (CABLE LOCK FUNCTION)

/ Connected type 2 cable cannot be removed (depending on the setting) and therefore cannot be stolen

PHASE AND VOLTAGE TEST

/ The input voltage is checked for each phase \rightarrow no damage to the electric car if a phase is missing

FAULT CURRENT PROTECTION DEVICE WITH DC DETECTION

/ Integrated 30 mA AC (Go), 6 mA DC→ no upstream RCD type B required

PERSONALIZED ACCESS VIA RFID CARDS OR CHIPS

/ The amount of charged energy can be assigned to the registered RFID cards by an integrated energy meter

/ Up to 10 RFID cards can be assigned per Wattpilot



Charging with Fronius Wattpilot



SIMPLY CHARGING

- / Charging with a preset current e.g. 16 A fixed
- / The customer can choose the current level he wants to charge e.g. slowly and gently or as quickly as possible
- / Surplus or flexible electricity tariffs are not taken into account in this charging mode: Charging with grid connection if necessary





Cost optimization

Device 000579

Fronius Lumina or aWattar hourly offer the prices of the

In eco mode charging starts when Fronius Lumina. Strom /

electricity exchange. With these electricity tariffs, the electric car can be charged cheaply.

Use Lumina.Strom / aWattar

Save

Austria >

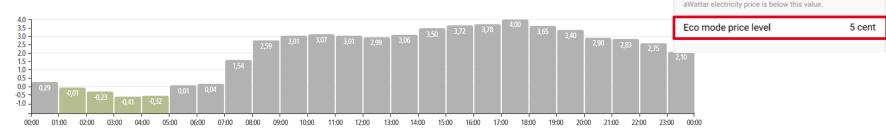
K Back

Zone:

AFFORDABLE AND ENVIRONMENTALLY FRIENDLY CHARGING WITH VARIABLE ENERGY TARIFFS*

EVEN IF THERE IS NO AVAILABLE PV ENERGY, THE ELECTRIC CAR CAN CHARGE COST EFFICIENT OVER NIGHT WITH VARIABLE ELECTRICITY TARIFFS.

/ Set up the desired electricity price thresholds for charging with the app
 / with that it's possible to charge, when the electricity price is cheap or even negative
 / available energy tariffs with SOS: Lumina.Strom (DE) and aWattar Hourly (AUT)



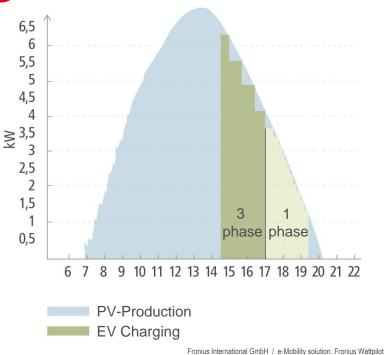
Strompreis (Cent/kWh)

²¹ *only available in Germany and Austria with SOS

FILL UP ON YOUR OWN SOLAR POWER **PV SURPLUS CHARGING**

INTELLIGENT USE OF ENERGY SURPLUS RATHER THAN FEEDING IT INTO THE GRID

/ The charging process can be controlled in single amperage steps / Use the PV surplus from 1,38 kW – 22 kW / Fully automatic 1- / 3-phase switchover



SURPLUS CHARGING: HOW IT WORKS

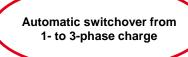
Is part of "Next ride" and "Eco Mode" mode

Min. charging power 1-phase

- Defines the **threshold value** for the start of the respective charge (1-phase or 3-phase)
- Switching between 1- and 3- phase charging is possible
- Regulation possible in 1 amp steps! (230 watt 1-phase and 690 watt 3-phase)

Charging current	6 Am	ps 8 Amps	10 Amps	12 Amps	14 Amps	16 Amps	20 Amps	24 Amps	32 Amps
1-phase	1,38 k	W 1,84 kW	2,3 kW	2,76 kW	3,22 kW	3,68 kW	4,6 kW	5,52 kW	7,3 kW
3-phase	4,14 k	W 5,52 kW	6,9 kW	8,28 kW	9,66 kW	11 kW	13,8 kW	16,56 kW	22 kW

Min. charging power 3-phase



🕻 Back		ul 🗢 🔳
	PV surplus mode	Save
with the m value 0, th	from which the charge sta inimum charge current. W e minimum charging curre ven without PV excess.	ith the
1,38 kW	I	ľ
1-phase cl	from the wallbox switche: harging to 3-phase chargin immediately activates 3-pl	g. A
4,14 kW	I	ľ

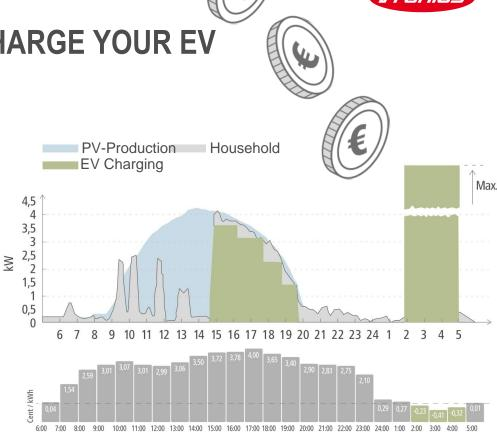


Fronius Wattpilot Charging modes

THE CHEAPEST WAY TO CHARGE YOUR EV ECO MODE

COMBINATION OF PV SURPLUS CHARGE AND CHARGING WITH VARIABLE ENERGY TARIFFS*

High self-consumption rates of PV, faster amortisation and cheapest energy for the electric vehicle



Fronius International GmbH / e-Mobility solution: Fronius Wattpilot

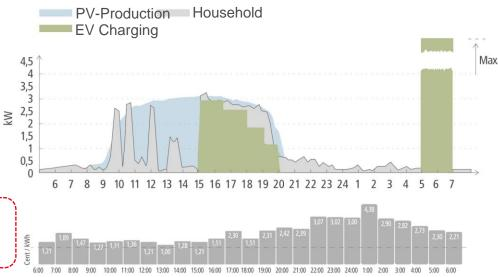


GET TO YOUR DESTINATION – AS CHEAP AS POSSIBLE **NEXT TRIP MODE**

60 KM, TOMORROW AT 7 AM FOR THE LOWEST PRICE? NO PROBLEM WITH THE NEXT.TRIP MODE

/ The specific distance, that should be charged, is defined
/ The Wattpilot charges that distance (converted in kWh)
/ PV surplus energy or the variable electricity tariff* is used
/ To ensure charging, the EV is always charged with the desired amount of energy, even in spite of higher cost

Always the desired state of charge at the desired time at the lowest cost



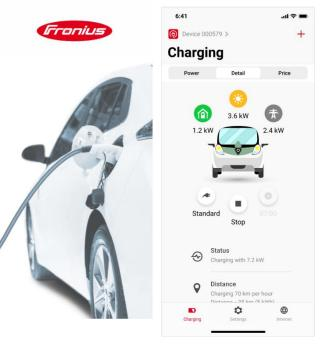


Fronius App Solar.wattpilot



STANDALONE APP- SOLAR.WATTPILOT

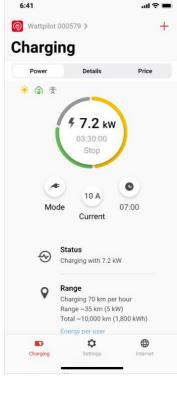
- / APP in Fronius OEM design
- / Connection via box access point or via the integrated network
- / Connection directly over the Internet for remote access
- / Commissioning
- / Visualization
- / Setting options (charging modes, amperage, etc.)
- / Access your Wattpilot from all around the world with the App
- / Available in appstore for IOS and Android with market launch!

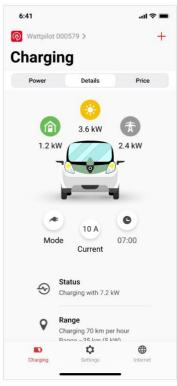




FRONIUS SOLAR.WATTPILOT APP

- / Easy commissioning
- / Monitoring
- / Change charging modes

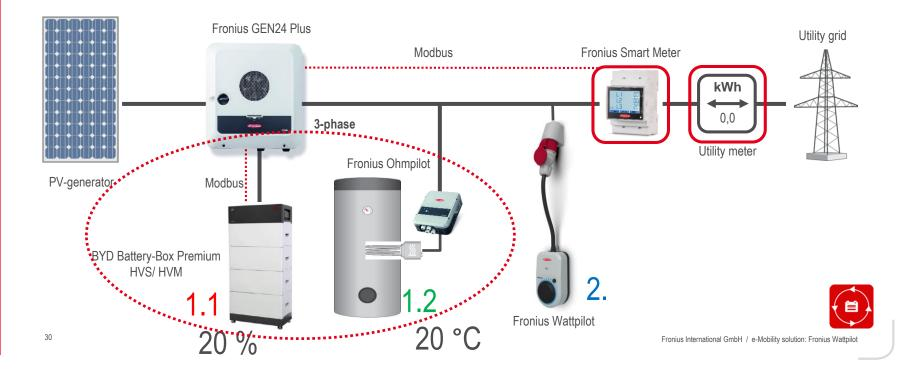






SECTOR INTEGRATION

Intelligent energy management considering electricity, heat and mobility





CONFIGURATION OF PRIORITES AT INVERTER & WP

		6:41 .ul 🗢 🖿			
		Wattpilot 000579 > +	In Eco mode, charging starts when the Lumina Strom / aWattar electricity price is below this value.		
		Settings	Eco mode threshold 5 cent		
		SMART SETTINGS			
		Current levels >	Use photovoltaic surplus energy to charge your car.		
Fronius GEN24		Next trip Fri, 8 Jan / 07:00 >	Define thresholds to make sure that your PV system		
- Energy Management	Load Management	III Cost optimization	provides enough energy and your energy storage system is sufficiently charged before PV surplus energy is used to		
Load Management	Priorities	Scheduler >	charge your car.		
Self-Consumption Optimization	Filonties	• Load balancing >	Use PV surplus		
	1. Battery	CUSTOMIZE	Inverter No inverter selected >		
	2. Ohmpilot	Strightness 106 >	PV battery threshold 20 %		
	3. Load Management	♦ LED colors ♦ ♦ ♦ Ready Charging Finished	Ohmpilot threshold 0 °C <		
		Time settings >	PV surplus Advanced settings >		
		SECURITY			
		会 Access control Open >	Car Advanced settings >		
		Cable unlock Normal mode >			

Ċ

Settings



Availability and timeline



COUNTRY AVAILABILITY







FURTHER INFORMATION

Timeline

- / Orders possible at wholesalers!
- / Visit our trainings. Now online!
- / New online Training: Fronius e-Mobility and heating solution!
- / Fronius contact: https://www.fronius.com/en/solar-energy/about-us/contact
- / PV-surplus charging
- / Automatic switch of 1/3 phase charging
- / Fronius Wattpilot: Charging on my terms!

Available may 2021







All information is without guarantee in spite of careful editing - liability excluded

Intellectual property and copyright: all rights reserved. Copyright law and other laws protecting intellectual property apply to the content of this presentation and the documentation enclosed (including texts, pictures, graphics, animations etc.) unless expressly indicated otherwise. It is not permitted to use, copy or alter the content of this presentation for private or commercial purposes without explicit consent of Fronius.